# Wilson Reading System® **Student Workbook Five A**



THIRD EDITION

by Barbara A. Wilson

Wilson Language Training Corporation
www.wilsonlanguage.com

#### Wilson Reading System® Student Workbook Five A

Item # SW5A

ISBN 978-1-56778-086-4 THIRD EDITION (revised 2004)

PUBLISHED BY:

Wilson Language Training Corporation 47 Old Webster Road Oxford, MA 01540 United States of America (800) 899-8454 www.wilsonlanguage.com

Copyright ©1989, 1996 Barbara A. Wilson. All rights reserved. No part of this work may be reproduced or transmitted in any form or by any means, electronic or mechanical, including photocopying, recording, or by information storage and retrieval system or network, without permission in writing from Wilson Language Training Corporation.

Given the unique situation due to COVID-19 related closures, and our hope that teachers can continue with their students, Wilson Language Training will allow sharing of these Workbook pages directly to their own students. Please do not post to the Internet.

Printed in the U.S.A. September 2016

EXAMPLE: <u>crÿ</u> o		
cry	flu	hope
pro	hide	sky
plug	be	SO
shy	brake	melt
shelf	fry	by
no	sly	try
swim	go	fill
fly	Ι	he
bike	pine	shine
lost	me	help

Read the words. Underline and mark the syllable (c for closed, v-e for vowel-consonant-e, o for open). Mark the vowels.

1

#### Nonsense Words

Read the nonsense words. Underline and mark the syllable (**c** for closed, **v**-**e** for vowel-consonant-e, **o** for open). Mark the vowels.

ne	plib	thren
pute	bli	threne
shipe	blipe	plo
cho	pru	stome
chot	spone	cret
plit	ste	slabe
bri	vome	gly
grome	quo	glip
mupe	shene	chy
zan	bla	scret

Read the sentence. Select the correct word from the box to complete the sentence. Write the word on the line. Reread the completed sentence. Use each word in the box only once.

sly	cry	by	try	my
fly	why	shy	fry	sky
1	Did James did he just give u	ıp?	_ to win th	e contest or
2	The tot did not _ the pavement.		wher	n he fell on
3	I hope we can Manhattan.		on a je	et to
4	I expect Liz will		the f	fish.
5	C	lad is qu	uite upset!	
6	The	is re	d at sunset.	
7	The cabin is		a small	pond.
8	I think Edwin is		in c	lass.
9	The junk.	sales	sman sold d	lad the old
10	a	re you s	o sad?	

EXAMPLES: $\underline{men}_{c} \rightarrow C$	<u>mē</u> 0	
him	=	
sock	=	
hem	=	
wet	=	
got	=	
shed	=	
not	=	
bed	=	
hop	=	
met	=	

Write the word without the final consonants (leave the vowel open). Mark the syllable and vowel.

#### Nonsense Words

Mark the syllables (**c** for closed, **v-e** for vowel-consonant-e, **o** for open). Mark the vowels long or short. Read the nonsense syllables.

demp	chone	strim		
vene	milp	shep		
ble	cro	clebe		
trine	ope	dru		
chy	und	bry		
Write the nonsense syllables in the correct columns below.				
closed	v-e	open		


Circle any open syllables. Do not circle **a**, **to** or **the**. Read the sentence, cover it and write it on the line. Uncover it and check your spelling.

**1** We will fly to Manhattan.

**2** Steve will try to go to the game.

**3** I like the springtime so much.

4 My dad made cupcakes and I frosted them.


**5** Mom will fry fish and make a sandwich.

Mark all of the open syllables in the sentences below. Do not mark **a**, **to** or **the**. Read the sentences.

EXAMPLE: <u>sh</u>y

- **1** I think that he is shy with my mom.
- **2** I wish I had my math all done.
- **3** The student will go take the spelling test.
- 4 I hope we can go to the basketball game.
- **5** My Gram went to Wisconsin with us, but she did not like to fly.
- **6** Dave has the flu so he will be at home.
- **7** Jake did not cry when he lost the game.
- 8 The kids have a sly plan.
- **9** We expect to pick this mess up by the time Mom gets home.
- **10** The sky is so red at sunset!

Combine the first syllable with the second syllable. Write the word on the line. Cover the divided words and read the written words.



WRS STUDENT WORKBOOK | FIVE A

Read the syllables on each side of the box. Draw a line to connect syllables to form real words.

lite	pre	cret
tect	be	ware
dent	se	pare
nus	do	quest
ment	re	self
sic	my	nate
	tect dent nus ment	tect be dent se nus do ment re

Write the words above on the lines below. Read the words.

Read the syllables on each side of the box. Draw a line to connect syllables to form real words.

pro	bot	de	grate
ro	lip	spo	pend
tu	test	mi	ken
re	mand	sky	line
de	ken	mo	sult
bro	tire	re	tel

Write the words above on the lines below. Read the words.

human =\_\_\_\_\_ hello =\_\_\_\_\_ prevent =\_\_\_\_\_ program = \_\_\_\_\_ pupil =\_\_\_\_\_ =\_\_\_\_\_ behave require =\_\_\_\_\_ bonus =\_\_\_\_\_ remind =\_\_\_\_\_ silent =\_\_\_\_\_ secret =\_\_\_\_\_ =\_\_\_\_\_ hotel student =\_\_\_\_\_ =\_\_\_\_ polite pretend=\_\_\_\_\_ locate =\_\_\_\_\_ female =\_\_\_\_\_ begin =\_\_\_\_\_ rodent =\_\_\_\_\_ frozen =\_\_\_\_\_

Divide each word below into syllables. Read the word. Write the syllables on the lines.

Divide each word below into syllables. Read the word. Write the syllables on the lines.

pretend	=	silent	=
relish	=	solid	=
begin	=	cabin	=
topic	=	tulip	=
exit	=	preven	t =
Write the words ab	ove in the correct columns below.		
first s	yllable = closed	firs	st syllable = open

Read the sentence. Select the correct word from the box to complete the sentence. Write the word on the line. Reread the completed sentence. Use each word in the box only once.

		ailant	<b>NKONOTO</b>	horne	robot
				bonus	
lab	el	program	secret	moment	benind
1	Jane h us.	nad a		to share wi	th all of
2	I will o spellin			word on	the
3	The ga	ime must b	egin this _		·
4	The ba	all is hidder	n	the	brick wall.
5	Six		$_{i}$ five = or	ne.	
6	The T	V	will	begin at ni	ne p.m.
7		ds wish the p this mes			to
8	Mr. Sn	nith deman 	ds that th	e class be	
9	Dad h	ad to		for his long	g trip.
10	The can.		got wet	and came	off this
JBSTEP	5.2 A	Limited permission to copy/tro during extended schoo	•	WRS STUDENT WC	RKBOOK   FIVE A 13

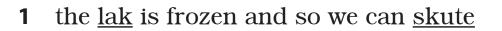
during extended school closures. 3-16-20

EXAMPLE: <u>bē</u> <u>wār</u> ¢ o v-e		
beware	rotate	prepare
female	define	polite
pretend	protect	spoken
request	open	refund
erase	frozen	basic

Underline or "scoop" the syllables in the words below. Mark the syllables and mark vowels long or short. Cross out silent e.

Rewrite the words on the lines below.

The underlined words in the sentences below are spelled incorrectly. Rewrite the sentences with the correct spelling, capitalization and punctuation. Proofread your work.



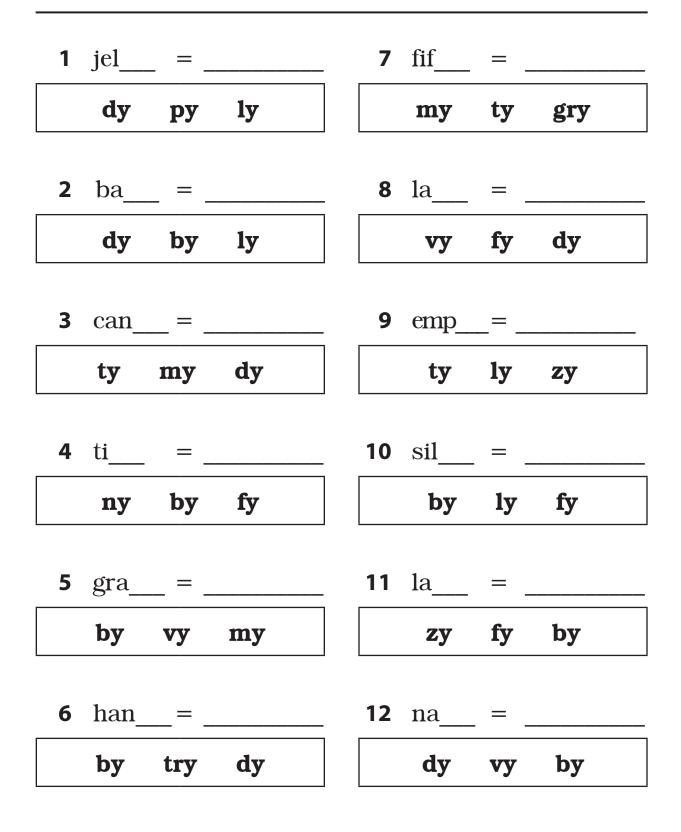
**2** you must <u>protekt</u> your <u>sken</u> when you go in the sun

**3** the <u>studet</u> depended on his <u>clasmate</u> for help

4 the big <u>contist</u> will begin in a <u>momet</u>

## **5** mr. jones <u>reqested</u> that kate be <u>silint</u>

Choose a syllable from each box to make a real word on the line above it. Write the word on the line.



Limited permission to copy/transmit directly to students during extended school closures. 3-16-20 Underline or "scoop" the words into syllables. Read the word and write the syllables on the line.

daddy	=	 
crazy	=	 
Molly	=	 
lady	=	 
plenty	=	 
fifty	=	 
silly	=	 
gravy	=	 
cozy	=	 
buggy	=	 
funny	=	 

Read the sentences and find words with **y** at the end. Circle the word then underline or "scoop" and mark the syllables. Rewrite the sentences and add capital letters and punctuation.

1 jenny will smile if her daddy brings her home a puppy

**2** the candy in the pantry is in a handy spot

**3** at times, that crazy kid acts like a baby

**4** jimmy is in the navy

**5** we like molly because she is such a funny lady

Read the sentence. Select the correct word from the box to complete the sentence. Write the word on the line. Reread the completed sentence. Use each word in the box only once.

em	pty ple	nty twis	sty	lady	fifty
1	I think we have have here with the kielest statement of the second secon			of ca	ndy to share
2	I like that _ dizzy.		ri	de but it	makes me
3	Take the		cai	ns back t	o the store.
4	There will class skit.	be		_ kids in	that funny
5	The	pı	ut the	pansy in	the vase.

Write the words from each sentence that end in  $\boldsymbol{y}.$ 

1					
2					
3					
4					
5					
SUBSTEP	5.3 A	Limited permission to copy/transmit dire during extended school closures.	ectly to students 3-16-20	WRS STUDENT WORKBOOK   FIVE A	ł

19

provide	=		crazy	=	
lady	=		puppy	=	
invade	=		skyline	=	
gravy	=		combine	e=	
plenty	=		pansy	=	
Cover one word at	a time and write it in the	e correct column be	low. Check spelling	].	
first s	yllable = clo	sed	firs	t syllable = oper	า

Divide each word below into syllables. Read the word. Write the syllables on the lines. Mark syllable types.

Read the syllables on each side of the box. Draw a line to connect syllables to form real words.

pen	ly	can	ly
bel	ty	dol	by
plen	ny	ba	dy
hap	py	po	py
bun	ty	la	ny
fif	ny	pup	zy

Write the words above on the lines below. Read the words.

Mark the syllable types and vowels. Combine the syllables into words and write them on the lines.

con - so - nant	=	
gal - ax - y	=	
co - co - nut	=	
e - las - tic	=	
ed - u - cate	=	
e - quip - ment	=	
dis - re - spect	=	
de - vel - op - ment	=	
vol - ca - no	=	
reg - u - late	=	

Mark the syllable types and vowels. Combine the syllables into words and write them on the lines.

mel - o - dy	=	
vi - o - lin	=	
u - ten - sil	=	
vid - e - o	=	
com - pre - hend	=	
de - mol - ish	=	
re - fresh - ment	=	
im - po - lite	=	
tux - e - do	=	
mi - cro - scope	=	

Read the sentence. Select the correct word from the box to complete the sentence. Write the word on the line. Reread the completed sentence. Use each word in the box only once.

		-		-	microscopes refreshments
1	The cl	hild shot	an	ba	and at Sally.
2	Bill w	ill	in	the sprin	g.
3	Did To house		he blocks a	and	my
4	Jenny picnic		the	t	for the club
5	The cl lab.	lass must	share six _		in the
6	The _		is so r	nuch fun	to study.
7	The of basen		is	in the sho	op's
8		onsultant mpany.	must		_ a plan for
9	I do n	ot like		_ in cand	y.
10	The _		volcan	io was not	t expected.

Limited permission to copy/transmit directly to students during extended school closures. 3-16-20

Read the words. Write the syllables on the lines. Mark the syllables and rewrite the word.

equipment	=					
develop	=					
volcano	=					
disrespect	=					
regulate	=					
elastic	=					
requiremen	t =					
impolite	_					
_	—					
microscope	=					
refreshmen	t =					
coconut	=					
SUBSTEP 5.4 A	Limited permission	to copy/transmit c	lirectly to studen	ts WRS	STUDENT WORKBOOK	FIVE A 2

Limited permission to copy/transmit directly to students during extended school closures. 3-16-20

- **1** Let's stop here for rest and refreshments.
- **2** If that volcano explodes, it may be quite destructive.
- **3** We will get that basketball and go to the game.
- **4** Jenny was impolite to her dad.
- **5** Sandy will calculate those math problems.

1		
2	 	
3		
4	 	
5	 	

Write the multisyllabic words on the lines below.

Read the words. Circle all the words with an **a** at the end in an open syllable. Underline or "scoop" syllables. Mark the exceptions.

EXAMPLE: ( <u>ul tra</u> )		
robot	Donna	extra
comma	motel	antenna
umbrella	donate	relax
planet	Edna	Atlanta
pantry	delta	Anna
student	index	skyline
defend	escape	crazy
Calcutta	cupcake	jelly
scuba	magnet	Emma
crazy	secret	vanilla

Read the syllables on each side of the box. Draw a line to connect syllables to form real words.

a	maze	com	pete
um	ty	a	take
plen	pire	mis	woke
pro	tect	ex	sist
com	while	a	lone
a	ma	in	tra

Write the words above on the lines below. Read the words.

Add **a** as the first syllable to each word below. Mark the **a** with a **a** to indicate sound. Write the word on the line. Read the words.

live	=	wake	=
bility	=	woke	=
side	=	lone	=
muse	=	laska	=
go	=	maze	=
long	=		
Write three sentence	es using at least one word above in eac	h sentence. Proofread ca	arefully.
2			
3			
SUBSTEP 5.5 A	Limited permission to copy/transmit di during extended school closure:		WRS STUDENT WORKBOOK   FIVE A 29

Read the sentence. Select the correct word from the box to complete the sentence. Write the word on the line. Reread the completed sentence. Use each word in the box only once.

along	Alaska	adopt	amuse	ago
awhile	alive	alone	awaken	extra

- 1 Long \_\_\_\_\_, Jane met Bill at the baseball game.
- **2** I like to \_\_\_\_\_\_ the children with jokes.
- **3** \_\_\_\_\_\_ is an extremely cold state!
- **4** I will try to find a wild rose\_\_\_\_\_ the path.
- **5** Mr. and Mrs. Jones want to \_\_\_\_\_\_ a child so much!
- **6** Can I have this \_\_\_\_\_\_ fabric?
- **7** Be careful not to \_\_\_\_\_\_ the baby.
- 8 You must rest for \_\_\_\_\_.
- **9** The puppy was hit by the van but it is still
- **10** Do not go to the mall \_\_\_\_\_.

Circle the syllable with the exception to the open syllable. Write the syllables on the lines. Combine the syllables into words and write the words on the lines.

pres - i - dent	=	 	
com - pli - ment	=	 	
con - fi - dent	=	 	
cav - i - ty	=	 	
cab - i - net	=	 	
sub - sti - tute	=	 	
an - i - mal	=	 	
im - i - tate	=	 	
sen - si - tive	=	 	
Es - ki - mo	=		

Find and circle the words with an unaccented open syllable. Some will have **a** at the beginning, some will have **a** at the end, and others will have **i** in the middle of a word. Underline and mark the syllables. Mark the vowels and read the sentences.

- **1** Donna will finish the job in a year.
- **2** Sandra thinks this math problem is difficult.
- **3** Brenda went to Alaska a long time ago.
- **4** Beth's sensitive skin broke *out* in a rash.
- **5** The state of Alaska has lots of frozen tundra.
- **6** Did that trick amaze the class?
- **7** Sandra likes to go to the festival.
- **8** Rosa is the class president.
- **9** We have had a substitute in class *now* for quite awhile.
- **10** Kendra had to go to the hospital.

### **Vocabulary Practice**

Create sentences that include the vocabulary words below. Use a dictionary or electronic spell checker as needed. Underline or "scoop" each syllable in the vocabulary words.

5.2	5.3	5.4	5.5
locate	plenty	regulate	aside
provide	grumpy	develop	amaze
depend	lazy	impolite	alone
protect	empty	equipment	amuse
donate	angry	demolish	extra
predict		refreshment	alive
defend			hesitate
request			compliment
demand			festival
			confident

#### **Story Starter**

At the end of Step 5 create a story that includes many (at least 5) of the vocabulary words below. This story is about the future. Underline each vocabulary word used from the list below.

robots	demand	extra	expensive
request	plenty	alive	thrill
provide	handy	amazement	shops
students	development	locate	jobs
program	demolish	compare	find